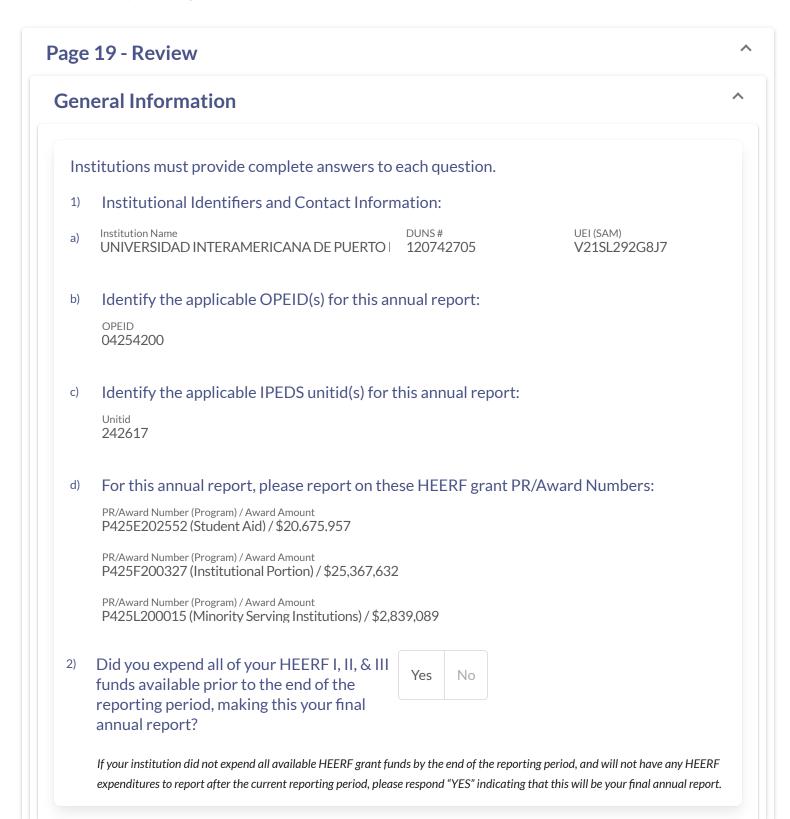
ESF / ESF Reporting / HEER - 120742705 - Year Three - Page 19 - Review

HEER

Recipient Reporting Data Collection - Year Three

Submitted: Caroline_Ayala@intersg.edu - 3/24/2023, 6:37:34 PM



Websites

- Reporting on institution websites:
- a) HEERF quarterly reporting webpage URL:

Quarterly Reporting URL http://www.sg.inter.edu/cares-act-reports/

b) Student and Institutional Portion Reporting: Provide all active website URLs posted by your campus, or by the institution on behalf of your campus(es), as required by the public posting requirement from the May 13, 2021 notice in the Federal Register² for the student and institutional portion including any active URLs that provide archived information.³

Student and Institutional Portion URL http://www.sg.inter.edu/cares-act-reports/

How Aid Helped

- 4) How has HEERF helped your institution and your students?
 - a) HEERF enabled my institution to continue offering planned programs (i.e., programs of study listed in our course catalog) that were at risk of discontinuation due to pandemic-related factors

Strongly disagree	Disagree	Neutral	Agree	Strongly agree	N/A	Unable to Determine
-------------------	----------	---------	-------	----------------	-----	---------------------

b) HEERF enabled my institution to keep student net prices similar to pre-pandemic levels

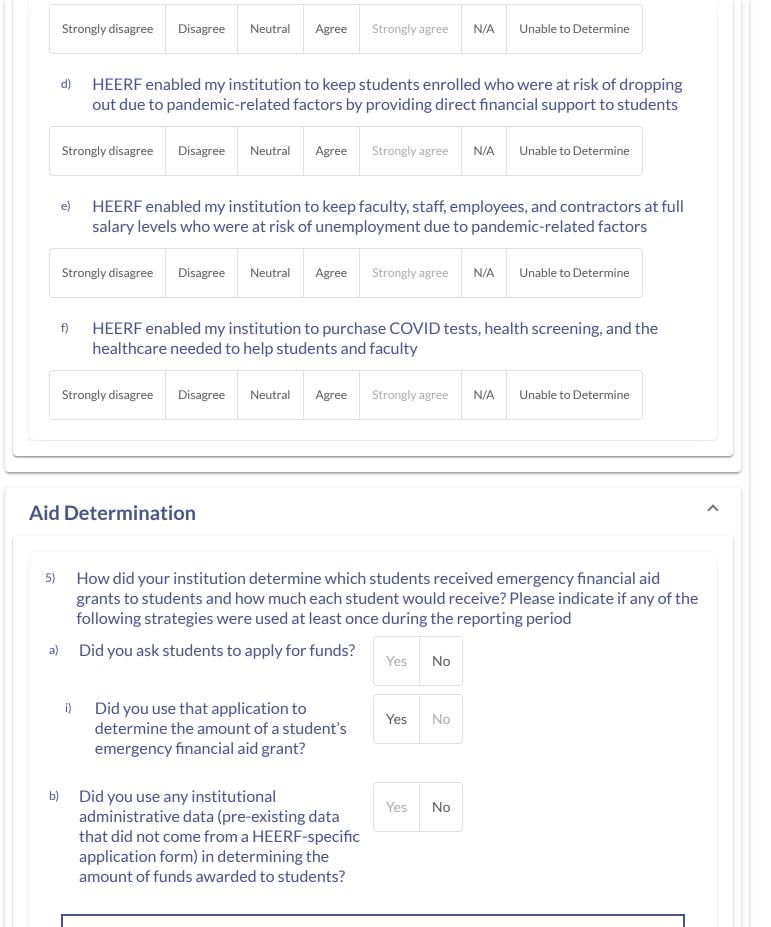
Strongly disagree	Disagree	Neutral	Agree	Strongly agree	N/A	Unable to Determine
-------------------	----------	---------	-------	----------------	-----	---------------------

Net price refers to costs covered by students and their families and is calculated by adding tuition, fees, books, supplies, and living costs and subtracting grant and/or scholarship aid (e.g., Pell grants, school-based grants, merit scholarships)

c) HEERF enabled my institution to keep students enrolled by providing them with electronic devices and Internet access

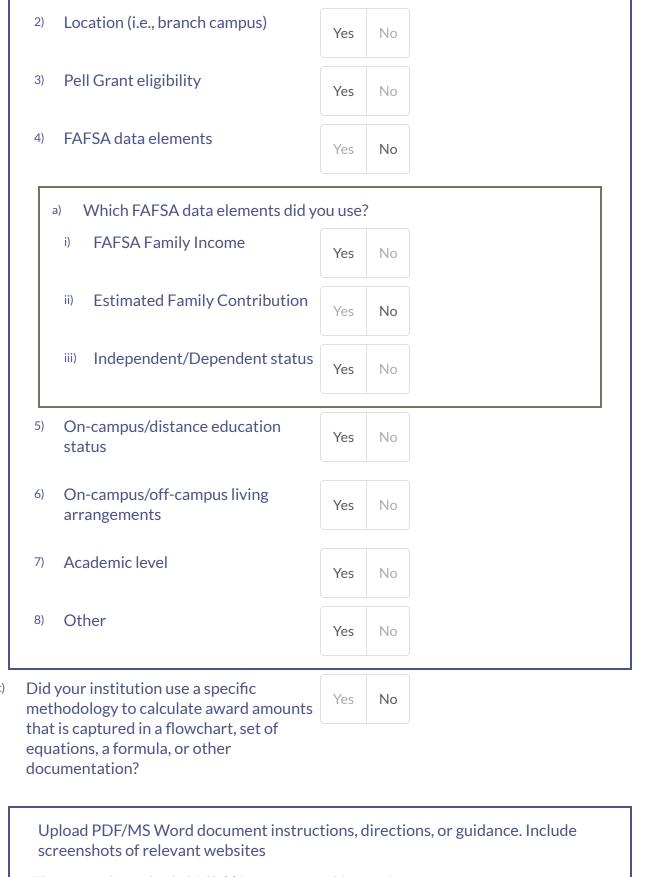
²See https://www.federalregister.gov/d/2021-10196

³Include active landing/portal page(s) for quarterly reporting webpage(s). In addition, report any active quarterly reporting webpage(s) not referenced or linked from landing or portal pages including those that were published prior to quarterly reporting guidance (https://www2.ed.gov/about/offices/list/ope/heerfquarterlyreport2022.pdf)



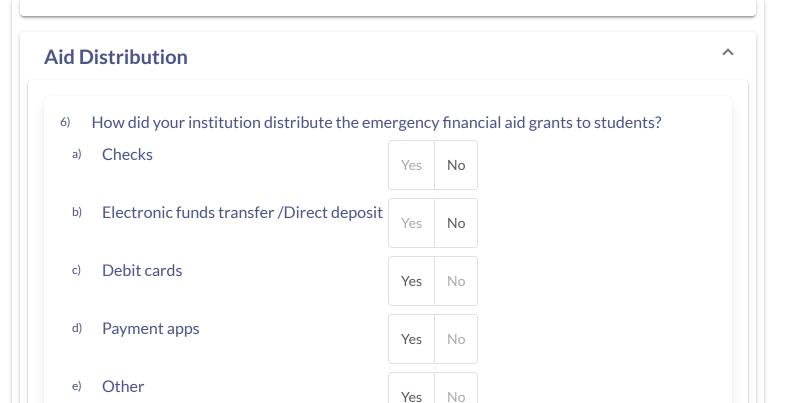
- i) Which of these student factors did you prioritize in the grant determination process?
 - 1) Enrollment intensity (i.e., fulltime/part-time status, number of credits the student is taking, etc.)



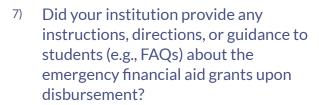


The grantee has uploaded 2 file(s) in response to this question.

File Name	Size	Last Modified
english-arp-metohodology-final.pdf	218.9 KB	3/24/2023, 3:52:16 PM
english-crrsaa-methodology-final.pdf	205.5 KB	3/24/2023, 3:52:16 PM



Emergency Grants - Guidance





Upload PDF/MS Word document instructions, directions, or guidance. Include screenshots of relevant websites

The grantee has uploaded 5 file(s) in response to this question.

File Name	Size	Last Modified
1-faq-crrsaa-2021.pdf	90.7 KB	3/24/2023, 3:54:13 PM
2-carta-estudiantes-crrsaa-03022021.pdf	388.7 KB	3/24/2023, 3:54:14 PM
3-faq-arp-act-2021.pdf	113.4 KB	3/24/2023, 3:54:13 PM
4-carta-estudiantes-arp-act-09162021.pdf	130.1 KB	3/24/2023, 3:54:13 PM
5-carta-estudiantes-arp-act-12092021.pdf	121.5 KB	3/24/2023, 3:54:13 PM

What percentage of students received emergency grants and how much did students receive in emergency grants by fund type and student type?

Note: Institutions must provide complete answers to each question.

a) Complete the following table:

When IPEDS definitions apply (categories labeled with "(IPEDS categories)" in the form), use the same category for each student that is used to report to IPEDS. For the second and third annual HEERF reports (reporting on calendar years 2021 and 2022 in early 2022 and early 2023 respectively), if a student is not reported to IPEDS, for example because they are not enrolled for credit in courses that could lead to an award, then report that student under "Students not categorized in IPEDS." In the fourth, and fifth annual HEERF reports "Students not categorized in IPEDS" will no longer be an option in the form and institutions will need to track all of their students (regardless of if they would be included in IPEDS enrollment counts) and categorize them using the IPEDS classification methodology

Emergency Financial Aid Grants Awarded to Students: Report only disbursements related to Emergency Financial Aid Grants including using those grants to satisfy outstanding accounts. Any disbursements unrelated to Emergency Financial Aid Grants should not be included in the reported expenditures

	Undergraduate ₆ full-time ₈ Pell grant recipients ₉	Undergraduate ₆ full-time ₈ Non- Pell grant recipients ₁₀	Undergraduate ₆ part-time Pell grant recipients	Undergraduate ₆ part-time Non- Pell grant recipients	Graduate full-time recipients	ſ
Number of Students How many students were enrolled? (unduplicated count for the reporting period)	Number 2,361	Number 367	Number 393	Number 257	Number 377	2
Number of HEERF Student Recipients - Emergency Grants to Students (unduplicated) How many students received HEERF emergency financial aid grants? (unduplicated)	1,725	Number 317	Number 311	Number 216	Number 282	N 2

	Undergraduate ₆ full-time ₈ Pell grant recipients ₉	Undergraduate ₆ full-time ₈ Non- Pell grant recipients ₁₀	Undergraduate ₆ part-time Pell grant recipients	Undergraduate ₆ part-time Non- Pell grant recipients	Graduate full-time recipients	
across all HEERF sections)						
HEERF (a)(1) Student Aid Portion Amount Disbursed What was the amount disbursed directly to students as Emergency Financial Aid Grants?	Amount \$ 3,639,497.00	Amount \$ 337,634.00	Amount \$ 651,022.00	Amount \$ 282,412.00	Amount \$431,267.00	7 41
HEERF (a)(1) Student Aid Portion Amount Disbursed What was the amount of Emergency Financial Aid Grants applied to satisfy student's outstanding account balance upon receiving affirmative written consent from students to do so? If funds were not used for this purpose, report \$0. Include only amounts that		Amount \$0.00	Amount \$ 0.00	Amount \$0.00	Amount \$ 0.00	4 47

	Undergraduate ₆ full-time ₈ Pell grant recipients ₉	Undergraduate ₆ full-time ₈ Non- Pell grant recipients ₁₀	Undergraduate ₆ part-time Pell grant recipients	Undergraduate ₆ part-time Non- Pell grant recipients	Graduate full-time recipients	I
benefited students who directly received Emergency Financial Aid Grants.						
HEERF (a)(1) Institutional Portion Amount Disbursed What was the amount disbursed directly to students as Emergency Financial Aid Grants?	Amount \$0.00	Amount \$0.00	Amount \$0.00	Amount \$0.00	Amount \$0.00	4
HEERF (a)(1) Institutional Portion Amount Disbursed What was the amount of Emergency Financial Aid Grants applied to satisfy student's outstanding account balances upon receiving affirmative written consent from students to do so? If funds were	Amount \$ 17,035.00	Amount \$ 142,100.00	Amount \$ 1,138.00	Amount \$ 47,387.00	Amount \$ 3,479.00	4 9

	Undergraduate ₆ full-time ₈ Pell grant recipients ₉	Undergraduate ₆ full-time ₈ Non- Pell grant recipients ₁₀	Undergraduate ₆ part-time Pell grant recipients	Undergraduate ₆ part-time Non- Pell grant recipients	Graduate full-time recipients	
not used for						
this purpose,						
report \$0.						
Include only						
amounts that						
benefited						
students who						
directly						
received						
Emergency						
Financial Aid						
Grants.						
If funds were used						
to discharge						
account balances						
as lost revenue						
using institutional funds without						
affirmative written						
consent, do not						
report here, report						
in 9b as unpaid						
student accounts						
receivable or other						
student account						
debts.						

 $^{^6}$ For students in both undergraduate and graduate categories, classify as a graduate student.

Emergency Grants - (a)(2), (a)(3), and (a)(4) Funds

- What percentage of students received emergency grants and how much did students receive in emergency grants by fund type and student type?

 Note: Institutions must provide complete answers to each question.
- a) Complete the following table:

⁷Students that are not considered undergraduate or graduate students, for example, non-credit students.

⁸For students who had multiple enrollment intensities, classify as full-time.

⁹Designate the student as a Pell grant recipient if the student was a Pell grant recipient at any time within the applicable reporting period.

¹⁰Includes non-FAFSA filers.

When IPEDS definitions apply (categories labeled with "(IPEDS categories)" in the form), use the same category for each student that is used to report to IPEDS. For the second and third annual HEERF reports (reporting on calendar years 2021 and 2022 in early 2022 and early 2023 respectively), if a student is not reported to IPEDS, for example because they are not enrolled for credit in courses that could lead to an award, then report that student under "Students not categorized in IPEDS." In the fourth, and fifth annual HEERF reports "Students not categorized in IPEDS" will no longer be an option in the form and institutions will need to track all of their students (regardless of if they would be included in IPEDS enrollment counts) and categorize them using the IPEDS classification methodology

Emergency Financial Aid Grants Awarded to Students: Report only disbursements related to Emergency Financial Aid Grants including using those grants to satisfy outstanding accounts. Any disbursements unrelated to Emergency Financial Aid Grants should not be included in the reported expenditures

	Undergraduate ₆ full-time ₈ Pell grant recipients ₉	Undergraduate ₆ full-time ₈ Non- Pell grant recipients ₁₀	Undergraduate ₆ part-time Pell grant recipients	Undergraduate ₆ part-time Non- Pell grant recipients	Graduate full-time recipients	Gra part recij
HEERF (a)(2) Amount Disbursed (HBCUs, TCCUs, MSIs, and SIP) What was the amount disbursed directly to students as Emergency Financial Aid Grants? If funds were not used for this purpose, report \$0.	Amount \$0.00	Amount \$0.00	Amount \$0.00	Amount \$0.00	Amount \$ 0.00	Amoun \$ 0.0C
HEERF (a)(2) Amount Disbursed (HBCUs, TCCUs, MSIs, and SIP) What was the amount of Emergency Financial Aid Grants applied to satisfy	Amount \$ 0.00	Amount \$ 0.00	Amount \$ 0.00	Amount \$ 0.00	Amount \$ 0.00	Amoun \$ 0.00

		Undergraduate ₆ full-time ₈ Pell grant recipients ₉	Undergraduate ₆ full-time ₈ Non- Pell grant recipients ₁₀	Undergraduate ₆ part-time Pell grant recipients	Undergraduate ₆ part-time Non- Pell grant recipients	Graduate full-time recipients	Gra part reci _l
	student's						
	outstanding						
	account						
	balances						
	upon						
	receiving						
	affirmative						
,	written						
	consent						
	from						
	students to						
	do so? If						
	funds were						
	not used						
1	for this						
	purpose,						
	report \$0.						
	Include						
	only						
	amounts						
1	that						
	benefited						
	students						
,	who						
	directly						
	received						
	Emergency						
	Financial						
	Aid Grants.						
	lf funds were						
	used to						
	discharge						
	account						
	balances as lost						
	revenue using institutional						
	funds without						
	affirmative						
	written consent,						
0	do not report						
	here, report in 9b						
	as unpaid						
	student accounts						
	receivable or						

	Undergraduate ₆ full-time ₈ Pell grant recipients ₉	Undergraduate ₆ full-time ₈ Non- Pell grant recipients ₁₀	Undergraduate ₆ part-time Pell grant recipients	Undergraduate ₆ part-time Non- Pell grant recipients	Graduate full-time recipients	Gra part reci _l	
other student account debts.							

⁶For students in both undergraduate and graduate categories, classify as a graduate student.

Emergency Grants - Min/Max, Calculated Totals, and Averages

- ^
- What percentage of students received emergency grants and how much did students receive in emergency grants by fund type and student type?
 - **Note:** Institutions must provide complete answers to each question.
- a) Complete the following table:

When IPEDS definitions apply (categories labeled with "(IPEDS categories)" in the form), use the same category for each student that is used to report to IPEDS. For the second and third annual HEERF reports (reporting on calendar years 2021 and 2022 in early 2022 and early 2023 respectively), if a student is not reported to IPEDS, for example because they are not enrolled for credit in courses that could lead to an award, then report that student under "Students not categorized in IPEDS." In the third, fourth, and fifth annual HEERF reports "Students not categorized in IPEDS" will no longer be an option in the form and institutions will need to track all of their students (regardless of if they would be included in IPEDS enrollment counts) and categorize them using the IPEDS classification methodology

Emergency Financial Aid Grants Awarded to Students: Report only disbursements related to Emergency Financial Aid Grants including using those grants to satisfy outstanding accounts. Any disbursements unrelated to Emergency Financial Aid Grants should not be included in the reported expenditures

	Undergraduate ₆ full-time ₈ Pell grant recipients ₉	Undergraduate ₆ full-time ₈ Non- Pell grant recipients ₁₀	Undergraduate ₆ part-time Pell grant recipients	Undergraduate ₆ part-time Non- Pell grant recipients	Graduate full-time recipients	Grad part- recip
Minimum and maximum award Minimum (non-zero	Amount \$ 14.00	Amount \$ 267.00	Amount \$ 177.19	Amount \$ 67.26	Amount \$ 672.60	Amount \$ 307.0

⁷Students that are not considered undergraduate or graduate students, for example, non-credit students.

⁸For students who had multiple enrollment intensities, classify as full-time.

 $^{^{9}}$ Designate the student as a Pell grant recipient if the student was a Pell grant recipient at any time within the applicable reporting period.

¹⁰Includes non-FAFSA filers.

¹³Do NOT include funds from the Institutional Resilience and Expanded Postsecondary Opportunity (IREPO) funds as part of this annual performance report.

	Undergraduate ₆ full-time ₈ Pell grant recipients ₉	Undergraduate ₆ full-time ₈ Non- Pell grant recipients ₁₀	Undergraduate ₆ part-time Pell grant recipients	Undergraduate ₆ part-time Non- Pell grant recipients	Graduate full-time recipients	Grad part- recip
combined (combined across HEERF funds) amount awarded to any one student who received any HEERF funds.						
Minimum and maximum award Maximum combined (combined across HEERF funds) amount awarded to any one student who received any HEERF funds.		Amount \$ 3,468.00	Amount \$ 2,268.37	Amount \$ 3,523.96	Amount \$ 2,806.00	Amount \$ 2,26{
HEERF Amount of Grants Disbursed What was the amount of grants disbursed to students through all		Amount \$479,734.00	Amount \$652,160.00	Amount \$329,799.00	Amount \$434,746.00	Amount \$401,7

	Undergraduate ₆ full-time ₈ Pell grant recipients ₉	Undergraduate ₆ full-time ₈ Non- Pell grant recipients ₁₀	Undergraduate ₆ part-time Pell grant recipients	Undergraduate ₆ part-time Non- Pell grant recipients	Graduate full-time recipients	Grad part- recip
HEERF funds?						
Average HEERF Amount Awarded Among students who received HEERF emergency financial aid grants, what was the average award amount per student?	Amount \$2,119.73	Amount \$1,513.36	Amount \$2,096.98	Amount \$1,526.85	Amount \$1,541.65	Amount \$1,587

⁶For students in both undergraduate and graduate categories, classify as a graduate student.

Emergency Grants - Title IV

- What percentage of students received emergency grants and how much did students receive in emergency grants by fund type and student type?

 Note: Institutions must provide complete answers to each question.
- b) Among the students enrolled in your institution, how many were NOT Title IV eligible throughout their enrollment during the reporting period?

⁷Students that are not considered undergraduate or graduate students, for example, non-credit students.

⁸For students who had multiple enrollment intensities, classify as full-time.

⁹Designate the student as a Pell grant recipient if the student was a Pell grant recipient at any time within the applicable reporting period.

¹⁰Includes non-FAFSA filers.

Based on the Department's Final Regulations issued on May 14, 2021 (86 FR 26608, available at https://www.federalregister.gov/d/2021-10190), students are not required to be eligible for Title IV student financial aid in order to receive HEERF emergency financial aid grants. Title IV eligibility for this question is based on the number of students for whom the institution has received an Institutional Student Information Record (ISIR) plus the number of students who completed any alternative form developed by the institution. In reporting these data, students should be classified as Title IV eligible if they were determined to be Title IV eligible at any point during the reporting period.

- i) The percentage of students enrolled in your institution who were NOT Title IV eligible throughout their enrollment during the reporting period is Percentage of Enrolled Students Not Eligible 0.00%
- Among students who received emergency financial aid grants, how many were NOT Title IV eligible throughout their enrollment during the reporting period?

 Students Not Eligible Who Received Grants
 O
 - The percentage of students who received emergency financial aid grants who were not Title IV eligible throughout their enrollment during the reporting period is Percentage of Students Not Eligible Who Received Grants 0.00%

Emergency Grants - Race/Ethnicity

- What percentage of students received emergency grants and how much did students receive in emergency grants by fund type and student type?

 Note: Institutions must provide complete answers to each question.
 - What number of students were enrolled, what number received emergency grants, and how much grant aid did the students receive by IPEDS race/ethnicity categories?

Race/Ethnicity (IPEDS categories)	Enrolled student count (unduplicated)	Number of students who received at least one Emergency Financial Aid Grant (unduplicated)	What was the total amount of Emergency Financial Aid Grants disbursed to students through all HEERF funds?	Average HEERF Amount Awarded
American Indian or	Count	Number	Amount	Amount
Alaska Native	4	O	\$0.00	
Asian	Count	Number	Amount	Amount
	1	1	\$ 2,268.37	\$2,268.37

Black or African	Count	Number	Amount	Amount
American	3	O	\$0.00	
Hispanic/Latino	Count	Number	Amount	Amount
	3,352	2,441	\$4,786,310.0	\$1,960.80
Native Hawaiian or	Count	Number	Amount	Amount
Other Pacific Islander	O	O	\$0.00	
White	Count 4	Number O	Amount \$0.00	Amount
Two or more races	Count O	Number O	Amount \$0.00	Amount
Race/ethnicity unknown	Count	Number	Amount	Amount
	662	662	\$ 1,174,658.(\$1,774.41
Nonresident alien	Count 0	Number 0	Amount \$ 0.00	Amount
Students not categorized in IPEDS	Count O	Number O	Amount \$0.00	Amount

Emergency Grants - Gender and Age

8) What percentage of students received emergency grants and how much did students receive in emergency grants by fund type and student type?

Note: Institutions must provide complete answers to each question.

e) What number of students were enrolled, what number received emergency grants, and how much grant aid did the students receive by IPEDS gender categories?

Gender/Age (IPEDS categories)	Enrolled student count (unduplicated)	Number of students who received at least one Emergency Financial Aid Grant (unduplicated)	What was the total amount of grants disbursed to students through all HEERF funds?	Average HEERF Amount Awarded
Men	Count	Number	Amount	Amount
	1,751	1,304	\$ 2,510,542.(\$1,925.26
Women	Count 2,265	Number 1,794	Amount \$ 3,439,652.(Amount \$1,917.31
Students not categorized in IPEDS	Count	Number	Amount	Amount
	10	6	\$ 13,043.00	\$2,173.83

how much grant aid did the students receive by IPEDS age categories?

Institutions should follow IPEDS Fall enrollment guidelines (https://nces.ed.gov/ipeds/use-the-data/survey-components/8/fall-enrollment) for when to capture a student's age. For example, institutions operating on a traditional academic year calendar (semester, trimester, quarter, or 4-1-4) report Fall enrollment as of the institution's official fall reporting date or October 15. Institutions operating on a calendar that differs by program or that enrolls students on a continuous basis (referred to as program reporters) report Fall enrollment as students enrolled any time during the period August 1 and October 31.

Ages 25 and older	Count	Number	Amount	Amount
	913	841	\$ 1,446,742.(\$1,720.26
Ages 24 and younger	Count	Number	Amount	Amount
	3,097	2,263	\$4,516,495.(\$1,995.80
Age not available in administrative records (e.g., IPEDS, FAFSA, etc.)	Count 16	Number O	Amount \$0.00	Amount

FIOVICING ACCULIONAL LINE	gency Financial Aid Grants	to students.
Amount in (a)(1) institutional dollars \$0.00	Amount in (a)(2) dollars, if applicable \$0.00	Amount in (a)(3) dollars, if applicabl \$0.00
Explanatory Notes		
	al Aid Grants to cover stude debt forgiveness, room, boa	_
Amount in (a)(1) institutional dollars \$213,875.00	Amount in (a)(2) dollars, if applicable \$0.00	Amount in (a)(3) dollars, if applicab \$0.00
Explanatory Notes		
Indirect cost recovery/fac	ilities and administrative co	sts charged on the grants
Indirect cost recovery/fac Amount in (a)(1) institutional dollars \$ 0.00	ilities and administrative co Amount in (a)(2) dollars, if applicable \$ 0.00	
Amount in (a)(1) institutional dollars	Amount in (a)(2) dollars, if applicable	Amount in (a)(3) dollars, if applicab
Amount in (a)(1) institutional dollars \$ 0.00 Explanatory Notes Covering the cost of provi	Amount in (a)(2) dollars, if applicable	Amount in (a)(3) dollars, if applicab \$ 0.00
Amount in (a)(1) institutional dollars \$ 0.00 Explanatory Notes Covering the cost of provi	Amount in (a)(2) dollars, if applicable \$ 0.00	Amount in (a)(3) dollars, if applicab \$ 0.00

Providing or subsidizing the costs of high-speed internet to students or faculty to transition to an online environment.

Amount in (a)(1) institutional dollars \$36,787.00

Institutional expenditures

a)

Amount in (a)(2) dollars, if applicable \$26,982.00

Amount in (a)(3) dollars, if applicable \$0.00

each

Explanatory Notes
Provided the cost for Internet to students

Subsidizing off-campus housing costs due to dormitory closures or decisions to limit housing to one student per room; subsidizing housing costs to reduce housing density; paying for hotels or other off-campus housing for students who need to be isolated; paying travel expenses for students who need to leave campus early due to coronavirus infections or campus interruptions.

Amount in (a)(1) institutional dollars \$0.00

Amount in (a)(2) dollars, if applicable \$0.00

Amount in (a)(3) dollars, if applicable \$0.00

Explanatory Notes

Subsidizing food service to reduce density in eating facilities, to provide prepackaged meals, or to add hours to food service operations to accommodate social distancing.

Amount in (a)(1) institutional dollars \$0.00

Amount in (a)(2) dollars, if applicable \$0.00

Amount in (a)(3) dollars, if applicable \$0.00

Explanatory Notes

Costs related to operating additional class sections to enable social distancing, such as those for hiring more instructors and increasing campus hours of operations.

Amount in (a)(1) institutional dollars \$72,558.07

Amount in (a)(2) dollars, if applicable \$0.00

Amount in (a)(3) dollars, if applicable \$0.00

Explanatory Notes

Paying additional for develop cpurses.

Construction, Renovation, and Real Property Projects.

The Consolidated Appropriations Act, 2022 (P.L. 117-103), signed into law by President Biden on March 15, 2022, expanded the allowable uses of funds for IHEs that received funds under the HEERF (a)(2) programs (ALN 84.425J; T84.425K; 84.425M). Specifically, IHEs that received HEERF (a)(2) grant funds now may expend them on the acquisition of real property, renovations, or construction related to preventing, preparing for, and responding to the coronavirus. Before commencing any renovations, construction, or real property projects supported by HEERF (a)(2) grant funds, grantees must receive approval for the project from the Department. Include in explanatory notes, title(s) of construction, renovation, and real property projects.

Purchasing, leasing, or renting additional instructional equipment and supplies (such as laboratory equipment or computers) to reduce the number of students sharing equipment or supplies during a single class period and to provide time for disinfection between uses.

Amount in (a)(1) institutional dollars \$435,839.05

Amount in (a)(2) dollars, if applicable \$329,341.58

Amount in (a)(3) dollars, if applicable \$0.00

Explanatory Notes

Purchased additional equipment and supplies to provide time for disinfection between uses.

Purchasing faculty and staff training in online instruction; or paying additional funds to staff who are providing training in addition to their regular job responsibilities.

Amount in (a)(1) institutional dollars \$40,298.92

Amount in (a)(2) dollars, if applicable \$0.00

Amount in (a)(3) dollars, if applicable \$0.00

Explanatory Notes

the cost for develop online courses additionally as their regular job opportunities.

Purchasing, leasing, or renting additional equipment or software to enable distance learning, or upgrading campus wi-fi access or extending open networks to parking lots or public spaces, etc.

Amount in (a)(1) institutional dollars \$ 933,967.14

Amount in (a)(2) dollars, if applicable \$24.741.07

Amount in (a)(3) dollars, if applicable \$0.00

Explanatory Notes

Purchase equipment and software to enable distance learning. Upgrading campus wi-fi access and extend to parking lots spaces.

Implementing evidence-based practices to monitor and suppress coronavirus in accordance with public health guidelines.

Include campus safety and operations activities here. To the extent that campus safety and operations were not evidence-based, describe those activities in the explanatory notes field.

Amount in (a)(1) institutional dollars \$628,400.00

Amount in (a)(2) dollars, if applicable \$300,692.15

Amount in (a)(3) dollars, if applicable

\$0.00

Explanatory Notes

Conducting direct outreach to financial aid applicants about the opportunity to receive a financial aid adjustment due to the recent unemployment of a family

Explanatory Notes		
Replacing lost revenue from Please see the Department's HEERF may be appropriately included in an	Lost Revenue FAQs (March 19, 2021) fo	or more information regarding what
Amount in (a)(1) institutional dollars \$ 6,775,830.63	Amount in (a)(2) dollars, if applicable $$0.00$	Amount in (a)(3) dollars, if applicable \$0.00
Explanatory Notes Loss of revenue		
Other Uses of (a)(1) Instit	cutional Portion funds.	
Amount in (a)(1) institutional dollars \$ 49,385.00		
Explanatory Notes InterTV remote class.		
Other uses of (a)(2) or (a)	(3) funds, if applicable.	<i>"</i>
	Amount in (a)(2) dollars, if applicable $$0.00$	Amount in (a)(3) dollars, if applicable \$ 0.00
Explanatory Notes		
Annual Institutional Expe	enditures for each Program	
Amount in (a)(1) institutional dollars \$9,186,940.81	Amount in (a)(2) dollars, if applicable $$681,756.80$	Amount in (a)(3) dollars, if applicable \$0.00
Total of Institutional Ann	ual Expenditures	
Amount in all institutional dollars		

\$9,868,697.61

b) Estimate how much of the lost revenue reported above came from revenue lost from each of the following sources:

These categories are the categories described in Question 3 of the HEERF Lost Revenue FAQs (March 19, 2021, available at https://www2.ed.gov/about/offices/list/ope/heerflostrevenuefaqs.pdf).

Academic Resources

Estimated Amount \$ 0.00

Unpaid student accounts receivable or other student account debts (including tuition, fees, and institutional

Estimated Amount \$243,993.63

charges)

Room and board

Estimated Amount \$ 0.00

Enrollment declines, including reduced tuition, fees, and institutional

Estimated Amount \$6,531,837.00

charges

Supported research

Estimated Amount \$ 0.00

Summer terms and camps

Estimated Amount \$ 0.00

Auxiliary services sources

Estimated Amount \$ 0.00

Cancelled ancillary events

Estimated Amount \$ 0.00

Disruption of food service

Estimated Amount \$ 0.00

Dormitory services

Estimated Amount \$ 0.00

Childcare services

Estimated Amount \$ 0.00

Use of facilities or venues, including external events such as weddings,

conferences (other than facilities associated with sectarian

receptions, or

instruction or religious worship)

Estimated Amount \$ 0.00

Bookstore revenue

Estimated Amount \$ 0.00

Parking revenue Estimated Amount \$ 0.00	Lease revenue Estimated Amount \$ 0.00	Royalties Estimated Amount \$ 0.00	Other operating revenue Estimated Amount \$0.00
Total (a)(1) lost revenue funds	Total (a)(2) lost revenue funds	Total (a)(3) lost revenue funds	TOTAL LOST REVENUE HEERF
\$6,775,830.63	\$0.00	\$ 0.00	\$6,775,830.63
c) Briefly describe t	he "other operating rev	venue" reported above:	Estimated amounts need to sum to amounts reported in 9a
Brief description			
Enrollment - Acade	emic		^
10) Provide the undu	plicated count of stude	ents who were enrolled	at least once as a



	Number of degree/certificate seeking students	Number of degree/certificate seeking students who completed a program at your institution during the reporting period	Number of degree/certificate seeking students who did not complete during the reporting period but were still enrolled at your institution (i.e., last enrollment record at the end of the reporting period is not a withdraw record)	de; se w youre re re
Academic level UNDERGRADUATE STUDENTS For students in both undergraduate and graduate categories, classify as a graduate student	Number	Number	Number	N:
	2,569	290	1,837	4.
Academic level GRADUATE STUDENTS For students in both undergraduate and graduate categories, classify as a graduate student	Number 535	Number 79	Number 388	6
Pell grant status (undergraduates only) PELL GRANT RECIPIENTS Designate the student as a Pell grant recipient if the student was a Pell grant recipient at any time within the applicable reporting period	Number	Number	Number	N:
	2,036	225	1,561	2
Pell grant status (undergraduates only) NON-PELL GRANT RECIPIENTS Designate the student as a Pell grant recipient if the student was a Pell grant recipient at any time	Number	Number	Number	Ni
	533	144	129	2

within the applicable reporting period				
Enrollment intensity PART-TIME For students who had multiple enrollment intensities, classify as full-time	Number	Number	Number	N:
	780	188	397	1
Enrollment intensity FULL-TIME For students who had multiple enrollment intensities, classify as full-time	Number	Number	Number	N:
	2,324	181	1,828	3

Enrollment - Race

10) Provide the unduplicated count of students who were enrolled at least once as a degree/certificate seeking student within the reporting period and their enrollment status at the end reporting period. The three statuses (completed, withdrawn, and still enrolled) need to add up to the total number of students enrolled.

Enrollment status for all degree/certificate-seeking students for the current reporting period

a) Complete the following table for the applicable reporting period

	Number of degree/certificate seeking students	Number of degree/certificate seeking students who completed a program at your institution during the reporting period	Number of degree/certificate seeking students who did not complete during the reporting period but were still enrolled at your institution (i.e., last enrollment record at the end of the reporting period is not a	deg sec w yo rec rec of	
--	---	--	--	---	--

Race/ethnicity (IPEDS categories) AMERICAN INDIAN OR ALASKA NATIVE	Number	Number	Number
	O	0	O
Race/ethnicity (IPEDS categories) ASIAN	Number	Number	Number
	1	O	1
Race/ethnicity (IPEDS categories) BLACK OR AFRICAN AMERICAN	Number	Number	Number
	O	O	O
Race/ethnicity (IPEDS categories) HISPANIC/LATINO	Number	Number	Number
	2,441	251	1,820
Race/ethnicity (IPEDS categories) NATIVE HAWAIIAN OR OTHER PACIFIC ISLANDER	Number	Number	Number
	O	O	O
Race/ethnicity (IPEDS categories) WHITE	Number	Number	Number
	O	O	O
Race/ethnicity (IPEDS categories) TWO OR MORE RACES	Number	Number	Number
	O	O	O
Race/ethnicity (IPEDS categories) RACE/ETHNICITY UNKNOWN	Number	Number	Number
	662	118	404
Race/ethnicity (IPEDS categories) NONRESIDENT ALIEN	Number	Number	Number
	O	O	O

10) Provide the unduplicated count of students who were enrolled at least once as a degree/certificate seeking student within the reporting period and their enrollment status at the end reporting period. The three statuses (completed, withdrawn, and still enrolled) need to add up to the total number of students enrolled.

Enrollment status for all degree/certificate-seeking students for the current reporting period

a) Complete the following table for the applicable reporting period

	Number of degree/certificate seeking students	Number of degree/certificate seeking students who completed a program at your institution during the reporting period	Number of degree/certificate seeking students who did not complete during the reporting period but were still enrolled at your institution (i.e., last enrollment record at the end of the reporting period is not a withdraw record)	degr seel v cc wir you c recc rep a e recc of t
Gender (IPEDS categories) WOMEN	Number	Number	Number	Nun
	1,800	247	1,287	260
Gender (IPEDS categories) MEN	Number	Number	Number	Nun
	1,304	128	934	242
Age (IPEDS categories) AGES 25 AND OLDER	Number	Number	Number	Nun
	841	134	524	18;
Age (IPEDS categories) AGES 24 AND YOUNGER	Number	Number	Number	Nun
	2,263	235	1,701	327
Age (IPEDS categories) AGE NOT AVAILABLE IN ADMINISTRATIVE	Number	Number	Number	Nun
	O	O	O	O



FTE Positions

11) Provide the number of full-time equivalent (FTE) positions as of the listed reporting dates by IPEDS categories. (The number of FTE positions includes all staff regardless of whether the position is funded by Federal, State, local, or other funds—including instructional and non-instructional staff and contractors—and equals the sum of the number of full-time positions plus the full-time equivalent of the number of part-time positions).

Instructional Staff

An occupational category that is comprised of staff who are either: 1) Primarily Instruction or 2) Instruction combined with research and/or public service. The intent of the Instructional Staff category is to include all individuals whose primary occupation includes instruction at the institution.

Full-time equivalent (FTE) positions as of November 1, 2022

115

Non-Instructional Staff

Full-time equivalent (FTE) positions as of November 1, 2022

226

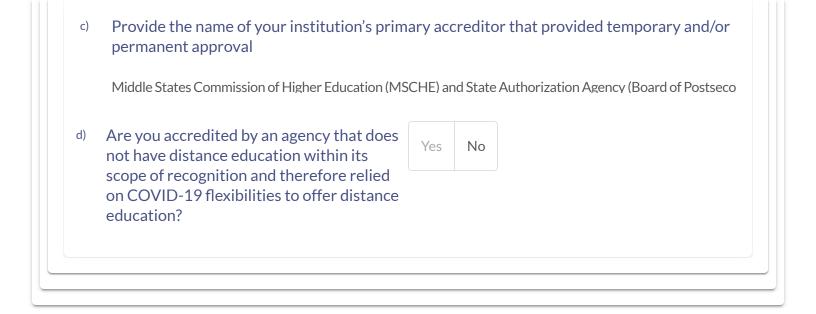
Accreditor Approval

- 12) Did your institution receive approval from your primary accreditor to offer distance education after the start of the national emergency?
- a) Did your institution receive temporary approval from your primary accreditor to offer distance education?



Did your institution receive permanent approval from your primary accreditor to offer distance education?





Website Policies | API Documentation | Glossary | About the Data | Grantee Help | Data Download ED.gov