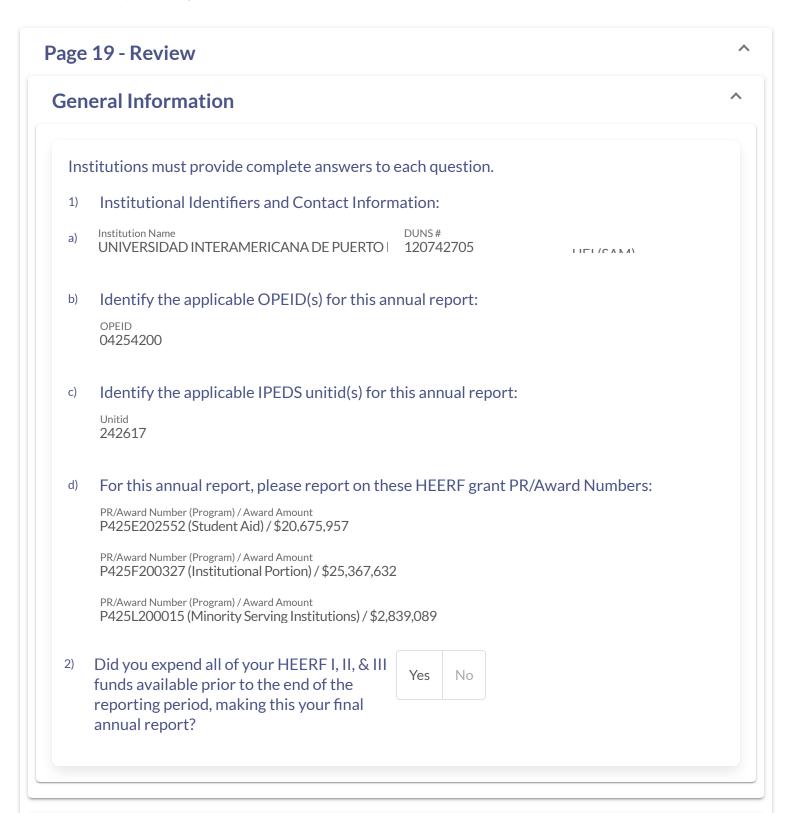
ESF / ESF Reporting / HEER - 120742705 - Year Two - Page 19 - Review

HEER

Recipient Reporting Data Collection - Year Two

Submitted: Caroline_Ayala@intersg.edu - 3/24/2023, 3:07:45 PM



Websites

- 3) Reporting on institution websites:
 - a) HEERF quarterly reporting webpage URL:

Quarterly Reporting URL http://www.sg.inter.edu/cares-act-reports/

b) Student Portion Reporting: Provide all active website URLs posted by your campus, or by the institution on behalf of your campus(es), as required by the public posting requirement from the May 13, 2021 notice in the Federal Register for the student portion including any active URLs that provide archived information.

http://www.sg.inter.edu/cares-act-reports/

See https://www.federalregister.gov/d/2021-10196.

Institutional Portion, (a)(1), (a)(2), and (a)(3) reporting: Provide all active website URLs posted by your campus, or by the institution on behalf of your campus(es), as required by the Quarterly Public Reporting Form for (HEERF I, II, III) (a)(1), (a)(2), and (a)(3) Institutional Portion including any active URLs that provide archived information.

Institutional Portion URL http://www.sg.inter.edu/cares-act-reports/

See https://www2.ed.gov/about/offices/list/ope/heerfreporting.html.

How Aid Helped

^

- 4) How has HEERF helped your institution and your students?
 - a) HEERF enabled my institution to continue offering planned programs (i.e., programs of study listed in our course catalog) that were at risk of discontinuation due to pandemic-related factors

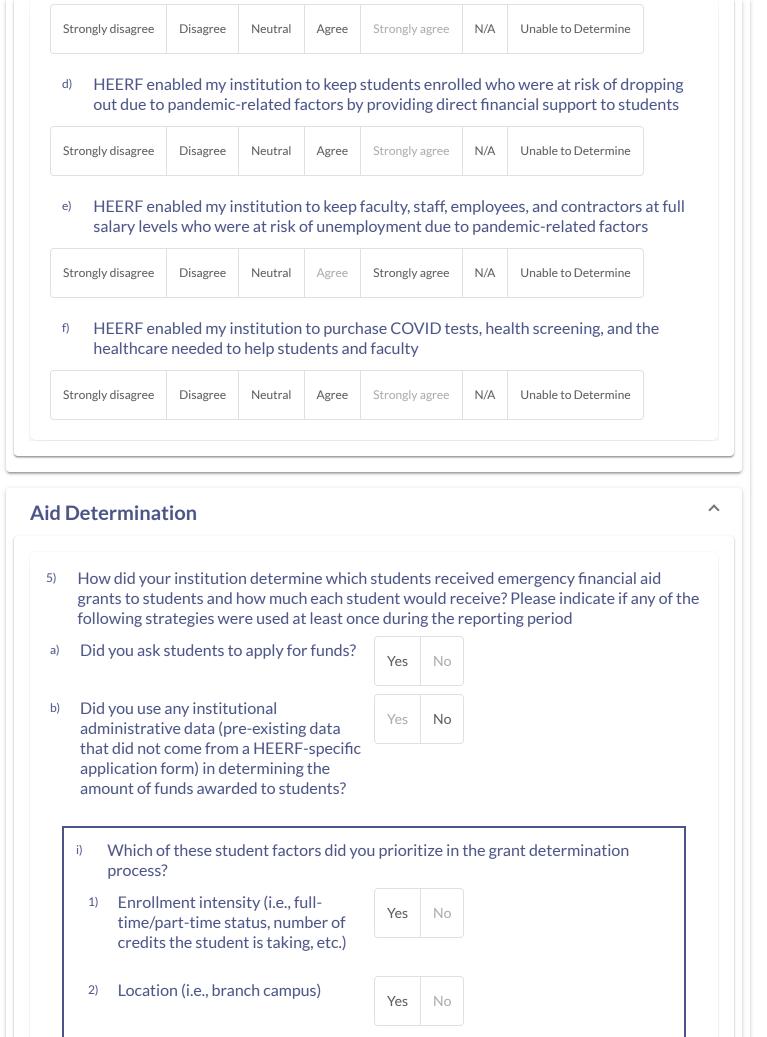
Strongly disagree	Disagree	Neutral	Agree	Strongly agree	N/A	Unable to Determine	

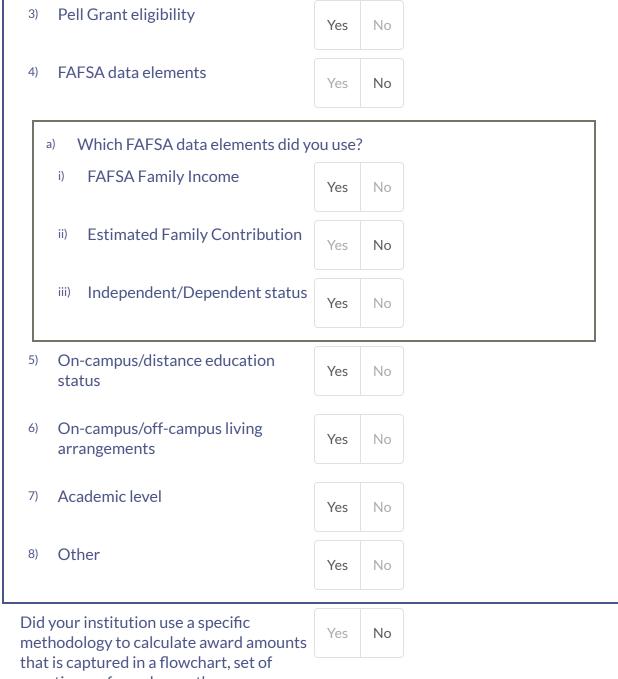
b) HEERF enabled my institution to keep student net prices similar to pre-pandemic levels

Strongly disagree Disagree N	leutral Agree Strongly agree	N/A	Unable to Determine
------------------------------	------------------------------	-----	---------------------

Net price refers to costs covered by students and their families and is calculated by adding tuition, fees, books, supplies, and living costs and subtracting grant and/or scholarship aid (e.g., Pell grants, school-based grants, merit scholarships)

c) HEERF enabled my institution to keep students enrolled by providing them with electronic devices and Internet access





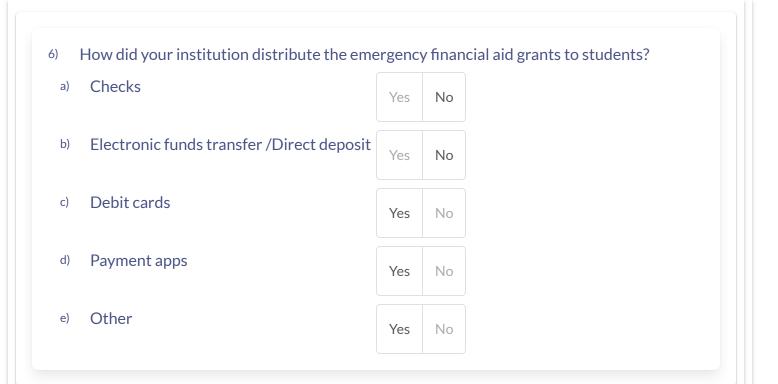
equations, a formula, or other documentation?

> Upload PDF/MS Word document instructions, directions, or guidance. Include screenshots of relevant websites

The grantee has uploaded 2 file(s) in response to this question.

File Name	Size	Last Modified
english-arp-metohodology-final.pdf	218.9 KB	4/27/2022, 2:31:11 PM
english-crrsaa-methodology-final.pdf	205.5 KB	4/27/2022, 2:31:11 PM

Aid Distribution



Emergency Grants - Guidance



7) Did your institution provide any instructions, directions, or guidance to students (e.g., FAQs) about the emergency financial aid grants upon disbursement?



Upload PDF/MS Word document instructions, directions, or guidance. Include screenshots of relevant websites

The grantee has uploaded 5 file(s) in response to this question.

File Name	Size	Last Modified
1-faq-crrsaa-2021.pdf	90.7 KB	4/27/2022, 2:38:38 PM
2-carta-estudiantes-crrsaa-03022021.pdf	388.7 KB	4/27/2022, 2:38:42 PM
3-faq-arp-act-2021.pdf	113.4 KB	4/27/2022, 2:38:38 PM
4-carta-estudiantes-arp-act-09162021.pdf	130.1 KB	4/27/2022, 2:38:38 PM
5-carta-estudiantes-arp-act-12092021.pdf	121.5 KB	4/27/2022, 2:38:38 PM

What percentage of students received emergency grants and how much did students receive in emergency grants by fund type and student type?

Note: Institutions must provide complete answers to each question.

a) Complete the following table:

When IPEDS definitions apply (categories labeled with "(IPEDS categories)" in the form), use the same category for each student that is used to report to IPEDS. For the second and third annual HEERF reports (reporting on calendar years 2021 and 2022 in early 2022 and early 2023 respectively), if a student is not reported to IPEDS, for example because they are not enrolled for credit in courses that could lead to an award, then report that student under "Students not categorized in IPEDS." In the fourth, and fifth annual HEERF reports "Students not categorized in IPEDS" will no longer be an option in the form and institutions will need to track all of their students (regardless of if they would be included in IPEDS enrollment counts) and categorize them using the IPEDS classification methodology

Emergency Financial Aid Grants Awarded to Students: Report only disbursements related to Emergency Financial Aid Grants including using those grants to satisfy outstanding accounts. Any disbursements unrelated to Emergency Financial Aid Grants should not be included in the reported expenditures

	Undergraduate ₆ full-time ₇ Pell grant recipients ₈	Undergraduate ₆ full-time ₇ Non- Pell grant recipients ₉	Undergraduate ₆ part-time Pell grant recipients	Undergraduate ₆ part-time Non- Pell grant recipients	Graduate full-time recipients	I
Number of Students How many students were enrolled? (unduplicated count for the reporting period)	Number 2,794	Number 457	Number 248	Number 188	Number 500	N 22
Number of HEERF Student Recipients - Emergency Grants to Students (unduplicated) How many students received HEERF emergency financial aid grants? (unduplicated) across all	2,673	Number 337	Number 248	Number 182	Number 466	72

	Undergraduate ₆ full-time ₇ Pell grant recipients ₈	Undergraduate ₆ full-time ₇ Non- Pell grant recipients ₉	Undergraduate ₆ part-time Pell grant recipients	Undergraduate ₆ part-time Non- Pell grant recipients	Graduate full-time recipients	
HEERF sections)						
HEERF (a)(1) Student Aid Portion Amount Disbursed What was the amount disbursed directly to students as Emergency Financial Aid Grants?	Amount \$7,620,041.00	Amount \$ 575,895.00	Amount \$ 507,646.00	Amount \$ 289,982.00	Amount \$ 1,116,863.C	4
HEERF (a)(1) Student Aid Portion Amount Disbursed What was the amount of Emergency Financial Aid Grants applied to satisfy student's outstanding account balance upon receiving affirmative written consent from students to do so? If funds were not used for this purpose, report \$0. Include only amounts that benefited		Amount \$ 0.00	Amount \$ 0.00	Amount \$ 0.00	Amount \$ 0.00	4 9

	Undergraduate ₆ full-time ₇ Pell grant recipients ₈	Undergraduate ₆ full-time ₇ Non- Pell grant recipients ₉	Undergraduate ₆ part-time Pell grant recipients	Undergraduate ₆ part-time Non- Pell grant recipients	Graduate full-time recipients	
students who directly received Emergency Financial Aid Grants.						
HEERF (a)(1) Institutional Portion Amount Disbursed What was the amount disbursed directly to students as Emergency Financial Aid Grants?	Amount \$11,716.00	Amount \$19,392.00	Amount \$0.00	Amount \$ 9,696.00	Amount \$41,217.00	4
HEERF (a)(1) Institutional Portion Amount Disbursed What was the amount of Emergency Financial Aid Grants applied to satisfy student's outstanding account balances? If funds were not used for this purpose, report \$0. Include only amounts that benefited students who directly received Emergency	Amount \$2,817.00	Amount \$7,203.00	Amount \$ 1,801.00	Amount \$7,418.00	Amount \$ 6,826.00	4 4

	Undergraduate ₆ full-time ₇ Pell grant recipients ₈	Undergraduate ₆ full-time ₇ Non- Pell grant recipients ₉	Undergraduate ₆ part-time Pell grant recipients	Undergraduate ₆ part-time Non- Pell grant recipients	Graduate full-time recipients	I
Financial Aid Grants.						

⁶For students in both undergraduate and graduate categories, classify as a graduate student.

Emergency Grants - (a)(2), (a)(3), and (a)(4) Funds



What percentage of students received emergency grants and how much did students receive in emergency grants by fund type and student type?

Note: Institutions must provide complete answers to each question.

a) Complete the following table:

When IPEDS definitions apply (categories labeled with "(IPEDS categories)" in the form), use the same category for each student that is used to report to IPEDS. For the second and third annual HEERF reports (reporting on calendar years 2021 and 2022 in early 2022 and early 2023 respectively), if a student is not reported to IPEDS, for example because they are not enrolled for credit in courses that could lead to an award, then report that student under "Students not categorized in IPEDS." In the fourth, and fifth annual HEERF reports "Students not categorized in IPEDS" will no longer be an option in the form and institutions will need to track all of their students (regardless of if they would be included in IPEDS enrollment counts) and categorize them using the IPEDS classification methodology

Emergency Financial Aid Grants Awarded to Students: Report only disbursements related to Emergency Financial Aid Grants including using those grants to satisfy outstanding accounts. Any disbursements unrelated to Emergency Financial Aid Grants should not be included in the reported expenditures

	Undergraduate ₆ full-time ₇ Pell grant recipients ₈	Undergraduate ₆ full-time ₇ Non- Pell grant recipients ₉	Undergraduate ₆ part-time Pell grant recipients	Undergraduate ₆ part-time Non- Pell grant recipients	Graduate full-time recipients	Gra part reci
HEERF (a)(2) Amount Disbursed (HBCUs, TCCUs, MSIs, and SIP) What was	Amount \$ 0.00	Amount \$ 0.00	Amount \$ 0.00	Amount \$ 0.00	Amount \$ 0.00	Amour \$ 0.00
the amount disbursed directly to						

⁷For students who had multiple enrollment intensities, classify as full-time.

⁸Designate the student as a Pell grant recipient if the student was a Pell grant recipient at any time within the applicable reporting period.

⁹Includes non-FAFSA filers.

	Undergraduate ₆ full-time ₇ Pell grant recipients ₈	Undergraduate ₆ full-time ₇ Non- Pell grant recipients ₉	Undergraduate ₆ part-time Pell grant recipients	Undergraduate ₆ part-time Non- Pell grant recipients	Graduate full-time recipients	Grapart part recij
students as Emergency Financial Aid Grants? If funds were not used for this purpose, report \$0.						
HEERF (a)(2) Amount Disbursed (HBCUs, TCCUs, MSIs, and SIP) What was the amount of Emergency Financial Aid Grants applied to satisfy student's outstanding account balances? If funds were not used for this purpose, report \$0. Include only amounts that benefited students who directly received Emergency Financial Aid Grants.	Amount \$ 0.00	Amount \$ 0.00	Amount \$ 0.00	Amount \$ 0.00	Amount \$ 0.00	Amoun \$ 0.00

 $^{^6 \}mbox{For students}$ in both undergraduate and graduate categories, classify as a graduate student.

 $^{^{7}}$ Students that are not considered undergraduate or graduate students, for example, non-credit students.

⁸For students who had multiple enrollment intensities, classify as full-time.

⁹Designate the student as a Pell grant recipient if the student was a Pell grant recipient at any time within the applicable reporting period.

Emergency Grants - Min/Max, Calculated Totals, and Averages

^

What percentage of students received emergency grants and how much did students receive in emergency grants by fund type and student type?

Note: Institutions must provide complete answers to each question.

a) Complete the following table:

When IPEDS definitions apply (categories labeled with "(IPEDS categories)" in the form), use the same category for each student that is used to report to IPEDS. For the second and third annual HEERF reports (reporting on calendar years 2021 and 2022 in early 2022 and early 2023 respectively), if a student is not reported to IPEDS, for example because they are not enrolled for credit in courses that could lead to an award, then report that student under "Students not categorized in IPEDS." In the third, fourth, and fifth annual HEERF reports "Students not categorized in IPEDS" will no longer be an option in the form and institutions will need to track all of their students (regardless of if they would be included in IPEDS enrollment counts) and categorize them using the IPEDS classification methodology

Emergency Financial Aid Grants Awarded to Students: Report only disbursements related to Emergency Financial Aid Grants including using those grants to satisfy outstanding accounts. Any disbursements unrelated to Emergency Financial Aid Grants should not be included in the reported expenditures

	Undergraduate ₆ full-time ₇ Pell grant recipients ₈	Undergraduate ₆ full-time ₇ Non- Pell grant recipients ₉	Undergraduate ₆ part-time Pell grant recipients	Undergraduate ₆ part-time Non- Pell grant recipients	Graduate full-time recipients	Grad part- recip
Minimum and maximum award Minimum (non-zero amount) combined (combined across HEERF funds) amount awarded to any one student who received any HEERF funds.		Amount \$ 100.00	Amount \$ 1,053.11	Amount \$ 310.00	Amount \$ 792.85	Amount \$ 776.(

	Undergraduate ₆ full-time ₇ Pell grant recipients ₈	Undergraduate ₆ full-time ₇ Non- Pell grant recipients ₉	Undergraduate ₆ part-time Pell grant recipients	Undergraduate ₆ part-time Non- Pell grant recipients	Graduate full-time recipients	Grad part- recip
Minimum and maximum award Maximum combined (combined across HEERF funds) amount awarded to any one student who received any HEERF funds.		Amount \$4,494.60	Amount \$ 3,722.23	Amount \$ 2,722.23	Amount \$ 4,811.56	Amount \$ 5,307
HEERF Amount of Grants Disbursed What was the amount of grants disbursed to students through all HEERF funds?		Amount \$602,490.00	Amount \$509,447.00	Amount \$307,096.00	Amount \$1,164,906.0	Amount \$566,4
Average HEERF Amount Awarded Among students who received HEERF emergency financial aid grants,	Amount \$2,856.18	Amount \$1,787.80	Amount \$2,054.22	Amount \$1,687.34	Amount \$2,499.80	Amount \$2,074

	Undergraduate ₆ full-time ₇ Pell grant recipients ₈	Undergraduate ₆ full-time ₇ Non- Pell grant recipients ₉	Undergraduate ₆ part-time Pell grant recipients	Undergraduate ₆ part-time Non- Pell grant recipients	Graduate full-time recipients	Grad part- recip
what was						
the						
average						
award						
amount						
per						
student?						

⁶For students in both undergraduate and graduate categories, classify as a graduate student.

Emergency Grants - Title IV

- ^
- What percentage of students received emergency grants and how much did students receive in emergency grants by fund type and student type?

 Note: Institutions must provide complete answers to each question.
- b) Among the students enrolled in your institution, how many were NOT Title IV eligible throughout their enrollment during the reporting period?

 Enrolled Students Not Eligible 788

Based on the Department's Final Regulations issued on May 14, 2021 (86 FR 26608, available at https://www.federalregister.gov/d/2021-10190), students are not required to be eligible for Title IV student financial aid in order to receive HEERF emergency financial aid grants. Title IV eligibility for this question is based on the number of students for whom the institution has received an Institutional Student Information Record (ISIR) plus the number of students who completed any alternative form developed by the institution. In reporting these data, students should be classified as Title IV eligible if they were determined to be Title IV eligible at any point during the reporting period.

- The percentage of students enrolled in your institution who were NOT Title IV eligible throughout their enrollment during the reporting period is Percentage of Enrolled Students Not Eligible 17.64%
- Among students who received emergency financial aid grants, how many were NOT Title IV eligible throughout their enrollment during the reporting period?

 Students Not Eligible Who Received Grants
 645

⁷Students that are not considered undergraduate or graduate students, for example, non-credit students.

⁸For students who had multiple enrollment intensities, classify as full-time.

⁹Designate the student as a Pell grant recipient if the student was a Pell grant recipient at any time within the applicable reporting period.

The percentage of students who received emergency financial aid grants who were not Title IV eligible throughout their enrollment during the reporting period is Percentage of Students Not Eligible Who Received Grants 15.43%

Emergency Grants - Race/Ethnicity

- ^
- What percentage of students received emergency grants and how much did students receive in emergency grants by fund type and student type?

 Note: Institutions must provide complete answers to each question.
 - d) What number of students were enrolled, what number received emergency grants, and how much grant aid did the students receive by IPEDS race/ethnicity categories?

Race/Ethnicity (IPEDS categories)	Enrolled student count (unduplicated)	Number of students who received at least one Emergency Financial Aid Grant (unduplicated)	What was the total amount of Emergency Financial Aid Grants disbursed to students through all HEERF funds?	Average HEERF Amount Awarded
American Indian or	Count	Number	Amount	Λ
Alaska Native	O	O	\$0.00	
Asian	Count	Number	Amount	Amount
	1	1	\$ 2,106.22	\$2,106.22
Black or African	Count	Number	Amount	Λ
American	O	0	\$ 0.00	
Hispanic/Latino	Count	Number	Amount	Amount
	3,344	3,142	\$ 8,279,943.5	\$2,635.25
Native Hawaiian or	Count	Number	Amount	Amount
Other Pacific Islander	O	0	\$ 0.00	
White	Count O	Number O	Amount \$0.00	Amount

Two or more races	Count O	Number O	Amount \$ 0.00	Amount
Race/ethnicity unknown	Count 1,123	Number 1,036	Amount \$ 2,503,329.5	Amount \$2,416.34
Nonresident alien	Count O	Number O	Amount \$0.00	Amount
Students not categorized in IPEDS	Count O	Number O	Amount \$0.00	Amount

Emergency Grants - Gender and Age

What percentage of students received emergency grants and how much did students receive in emergency grants by fund type and student type?

Note: Institutions must provide complete answers to each question.

e) What number of students were enrolled, what number received emergency grants, and how much grant aid did the students receive by IPEDS gender categories?

Gender/Age (IPEDS categories)	Enrolled student count (unduplicated)	Number of students who received at least one Emergency Financial Aid Grant (unduplicated)	What was the total amount of grants disbursed to students through all HEERF funds?	Average HEERF Amount Awarded
Men	Count	Number	Amount	Amount
	1,893	1,758	\$4,449,497.(\$2,531.00
Women	Count	Number	Amount	Amount
	2,575	2,421	\$ 6,335,483.(\$2,616.89
Students not categorized in IPEDS	Count O	Number O	Amount \$ 0.00	Amount

f) What number of students were enrolled, what number received emergency grants and how much grant aid did the students receive by IPEDS age categories?

e) What number of students were enrolled, what number received emergency grants, and how much grant aid did the students receive by IPEDS gender categories?

Gender/Age (IPEDS categories)	Enrolled student count (unduplicated)	Number of students who received at least one Emergency Financial Aid Grant (unduplicated)	What was the total amount of grants disbursed to students through all HEERF funds?	Average HEERF Amount Awarded
----------------------------------	---	---	--	---------------------------------------

Institutions should follow IPEDS Fall enrollment guidelines (https://nces.ed.gov/ipeds/use-the-data/survey-components/8/fall-enrollment) for when to capture a student's age. For example, institutions operating on a traditional academic year calendar (semester, trimester, quarter, or 4-1-4) report Fall enrollment as of the institution's official fall reporting date or October 15. Institutions operating on a calendar that differs by program or that enrolls students on a continuous basis (referred to as program reporters) report Fall enrollment as students enrolled any time during the period August 1 and October 31.

Ages 25 and older	Count	Number	Amount	Amount
	1,165	1,049	\$ 2,454,225.3	\$2,339.59
Ages 24 and younger	Count	Number	Amount	Amount
	3,303	3,130	\$ 8,330,754.7	\$2,661.58
Age not available in administrative records (e.g., IPEDS, FAFSA, etc.)	Count O	Number O	Amount \$0.00	Λ

Institutional Expenditures

- 9) Institutional expenditures
- a) Has your institution designated HEERF program funds for a specific purpose or budget objective in future calendar years (for example, operation and maintenance of plant, academic programs, residential programs, future institutional aid)?



- 2) If yes, provide the amount designated for a specific purpose or budget objective by calendar year and HEERF program fund
- (a)(1) Institutional Portion

HBCUs,	TCCUs, MSIs, S	SIP	
endar year 2022 205,354.00			dar year 2023 2,677.00
FIPSE a	nd SAIHE		
ndar year 2022 00		Caleno \$ 0.0	dar year 2023 O
	total amount of ving categories:	·	d during the reporting period on
Providing a	dditional Emer	gency Financial Aid Gra	ants to students.
Amount in (a)(1) \$114,745.00	institutional dollars	Amount in (a)(2) dollars, if applica \$0.00	able Amount in (a)(3) dollars, if applicable \$0.00
Explanator	y Notes		
	or COSTS SUCh as institutional dollars	Amount in (a)(2) dollars, if applica \$0.00	able Amount in (a)(3) dollars, if applicable \$0.00
Explanator	y Notes		
Indirect co	st recovery/faci	lities and administrativ	e costs charged on the grants.
Amount in (a)(1) \$ 0.00	institutional dollars	Amount in (a)(2) dollars, if applications \$0.00	able Amount in (a)(3) dollars, if applicable \$0.00
Evplanator			
Схріанасої	y Notes		
Covering thas laptops of	ne cost of provi	ding additional technolovering the added cost o	.

Calendar year 2023 **\$4,731,302.00**

Calendar year 2022 **\$ 9,462,602.00**

b)

Explanatory Notes		,
Providing or subsidizing th transition to an online env	ne costs of high-speed interrironment.	net to students or faculty to
Amount in (a)(1) institutional dollars \$43,571.00	Amount in (a)(2) dollars, if applicable $$0.00$	Amount in (a)(3) dollars, if applicable $$0.00$
Explanatory Notes		_//-
imit housing to one stude housing density; paying fo need to be isolated; paying	ousing costs due to dormitor nt per room; subsidizing hou r hotels or other off-campus g travel expenses for studen navirus infections or campus	using costs to reduce s housing for students who ts who need to leave
Amount in (a)(1) institutional dollars \$ 0.00	Amount in (a)(2) dollars, if applicable \$ 0.00	Amount in (a)(3) dollars, if applicable \$ 0.00
Explanatory Notes		//
	o reduce density in eating fa hours to food service opera	
Amount in (a)(1) institutional dollars \$ 0.00	Amount in (a)(2) dollars, if applicable \$ 0.00	Amount in (a)(3) dollars, if applicable \$ 0.00
Explanatory Notes		//
_	; additional class sections to ore instructors and increasin	_
Amount in (a)(1) institutional dollars \$ 11,403.00	Amount in (a)(2) dollars, if applicable $$0.00$	Amount in (a)(3) dollars, if applicable $$0.00$

Explanatory Notes

of personal protective equipment (PPE), purchases of cleaning supplies, adding personnel to increase the frequency			
of cleaning, the reconfiguration of faci	ilities to promote social distancing, etc.		
Amount in (a)(1) institutional dollars $$711,829.00$	Amount in (a)(2) dollars, if applicable \$362,732.00	Amount in (a)(3) dollars, if applicable \$ 0.00	
Explanatory Notes		/1-	
(such as laboratory equipm	ting additional instructional nent or computers) to reduc blies during a single class per	e the number of students	
Amount in (a)(1) institutional dollars \$ 227,569.00	Amount in (a)(2) dollars, if applicable $$0.00$	Amount in (a)(3) dollars, if applicable \$ 0.00	
Explanatory Notes		/i	
	ff training in online instructi viding training in addition to		
Amount in (a)(1) institutional dollars \$ 243,962.00	Amount in (a)(2) dollars, if applicable \$ 0.00	Amount in (a)(3) dollars, if applicable \$ 0.00	
Explanatory Notes		//-	
Amount in (a)(1) institutional dollars $$1,632,515.00$	Amount in (a)(2) dollars, if applicable \$49,382.00	Amount in (a)(3) dollars, if applicable \$0.00	
Explanatory Notes			

Including costs or expenses related to the disinfecting and cleaning of dorms and other campus facilities, purchases

Implementing evidence-based practices to monitor and suppress coronavirus in accordance with public health guidelines.

Including funding to cover the cost of vaccine distribution.

Campus safety and operations.

Explanatory Notes		-//
receive a financial aid adju	ch to financial aid applicants stment due to the recent ur tudent, or other circumstan tion Act of 1965.	nemployment of a family
Amount in (a)(1) institutional dollars	Amount in (a)(2) dollars, if applicable \$ 0.00	Amount in (a)(3) dollars, if applicable \$ 0.00
Explanatory Notes		
Replacing lost revenue fro Please see the Department's HEERF L may be appropriately included in an e	ost Revenue FAQs (March 19, 2021) fo	or more information regarding what
Amount in (a)(1) institutional dollars \$8,236,903.00	Amount in (a)(2) dollars, if applicable \$0.00	Amount in (a)(3) dollars, if applicable \$ 0.00
Explanatory Notes		
Other Uses of (a)(1) Institu	utional Portion funds.	
Amount in (a)(1) institutional dollars \$ 126,772.00		
Explanatory Notes		
Other uses of (a)(2) or (a)(3	3) funds, if applicable.	
	Amount in (a)(2) dollars, if applicable \$0.00	Amount in (a)(3) dollars, if applicable \$ 0.00

Annual Institutional Expenditures for each Program

Amount in (a)(2) dollars, if applicable

\$0.00

Amount in (a)(3) dollars, if applicable

\$0.00

Amount in (a)(1) institutional dollars \$0.00

Amount in (a)(1) institutional dollars \$11,385,572.00

Amount in (a)(2) dollars, if applicable \$412,114.00

Amount in (a)(3) dollars, if applicable \$0.00

Total of Institutional Annual Expenditures

Amount in all institutional dollars \$11,797,686.00

Lost Revenue

c) Estimate how much of the lost revenue reported above came from revenue lost from each of the following sources:

These categories are the categories described in Question 3 of the HEERF Lost Revenue FAQs (March 19, 2021, available at https://www2.ed.gov/about/offices/list/ope/heerflostrevenuefaqs.pdf).

Academic Resources

Estimated Amount \$ 0.00

Unpaid student accounts receivable or other student account debts (including tuition, fees, and institutional

Estimated Amount \$ 0.00

charges)

Room and board

Estimated Amount \$ 0.00

Enrollment declines, including

reduced tuition, fees, and institutional charges

Estimated Amount \$8,236,903.00

Supported research

Estimated Amount \$ 0.00

Summer terms and camps

Estimated Amount \$ 0.00

Auxiliary services sources

Estimated Amount \$ 0.00

Cancelled ancillary events

Estimated Amount \$ 0.00

Disruption of food service

Estimated Amount

\$0.00

Dormitory services

Estimated Amount \$ 0.00

Childcare services

Estimated Amount \$ 0.00

Use of facilities or venues, including external events such

as weddings, receptions, or

conferences (other than facilities associated with

sectarian instruction

instruction or religious worship)

Bookstore revenue

Estimated Amount \$ 0.00

Parking revenue
Estimated Amount \$ 0.00

Lease revenue Estimated Amount

Royalties
Estimated Amount \$ 0.00

Other operating revenue

Estimated Amount \$0.00

Total (a)(1) lost
revenue funds

Total (a)(2) lost revenue funds

Total (a)(3) lost revenue funds

TOTAL LOST REVENUE HEERF

\$8,236,903.00

\$0.00

\$0.00

\$0.00

\$8,236,903.00

Estimated amounts need to sum to amounts reported in

9a

d) Briefly describe the "other operating revenue" reported above:

Brief description

Enrollment - Academic



10) Provide the unduplicated count of students who were enrolled at least once as a degree/certificate seeking student within the reporting period and their enrollment status at the end reporting period. The three statuses (completed, withdrawn, and still enrolled) need to add up to the total number of students enrolled.

Calendar year 2021: Enrollment status for all degree/certificate seeking students



a) Complete the following table for the applicable reporting period

	Number of degree/certificate seeking students	Number of degree/certificate seeking students who completed a program at your institution during the reporting period	Number of degree/certificate seeking students who did not complete during the reporting period but were still enrolled at your institution (i.e., last enrollment record at the end of the reporting period is not a withdraw record)	de; se w youre re re
Academic level UNDERGRADUATE STUDENTS For students in both undergraduate and graduate categories, classify as a graduate student	Number 3,687	Number 511	Number 2,368	N 8
Academic level GRADUATE STUDENTS For students in both undergraduate and graduate categories, classify as a graduate student	Number 781	Number 190	Number 438	N: 1
Pell grant status (undergraduates only) PELL GRANT RECIPIENTS Designate the student as a Pell grant recipient if the student was a Pell grant recipient at any time within the applicable reporting period	Number 3,042	Number 400	Number 2,061	Ni 5
Pell grant status (undergraduates only) NON-PELL GRANT RECIPIENTS Designate the student as a Pell grant recipient if the student was a Pell grant recipient at any time	Number 645	Number 111	Number 307	N ₁ 2

within the applicable reporting period				
Enrollment intensity PART-TIME For students who had multiple enrollment intensities, classify as full-time	Number 717	Number 204	Number 283	N: 2
Enrollment intensity FULL-TIME For students who had multiple enrollment intensities, classify as full-time	Number 3,751	Number 497	Number 2,523	7

Calendar year 2020: Enrollment status for all degree/certificate seeking students

b) Complete the following table

This table provides a historical comparison point for the current reporting period and since it is historical information it does not have to be updated on an annual basis. Institutions should submit responses in the early 2022 data collection process. However, if institutions need more time, they can submit responses in the early 2023 data collection process

	Number of degree/certificate seeking students enrolled during the calendar year	Number of degree/certificate seeking students who completed a program at your institution during the calendar year	Number of degree/certificate seeking students who did not complete calendar year but were still enrolled at your institution (i.e., last enrollment record at the end of the calendar year is not a withdraw record)	de; se cal w ye r la re o
Academic level UNDERGRADUATE STUDENTS For students in both undergraduate and graduate categories, classify as a graduate student	Number O	Number O	Number O	Ni O

Academic level GRADUATE STUDENTS For students in both undergraduate and graduate categories, classify as a graduate student	Number	Number	Number	Ni
	O	O	O	0
Pell grant status (undergraduates only) PELL GRANT RECIPIENTS Designate the student as a Pell grant recipient if the student was a Pell grant recipient at any time within the applicable reporting period	Number	Number	Number	N:
	O	O	O	O
Pell grant status (undergraduates only) NON-PELL GRANT RECIPIENTS Designate the student as a Pell grant recipient if the student was a Pell grant recipient at any time within the applicable reporting period	Number	Number	Number	Ni
	O	O	O	O
Enrollment intensity PART-TIME For students who had multiple enrollment intensities, classify as full-time	Number O	Number O	Number O	0
Enrollment intensity FULL-TIME For students who had multiple enrollment intensities, classify as full-time	Number	Number	Number	N(
	O	O	O	0

Calendar year 2019: Enrollment status for all degree/certificate seeking students

c) Complete the following table

This table provides a historical comparison point for the current reporting period and since it is historical information it does not have to be updated on an annual basis. Institutions should submit responses in the

early 2022 data collection process. However, if institutions need more time, they can submit responses in the				
early 2023 data collection proce	Number of degree/certificate seeking students enrolled during the calendar year	Number of degree/certificate seeking students who completed a program at your institution during the calendar year	Number of degree/certificate seeking students who did not complete calendar year but were still enrolled at your institution (i.e., last enrollment record at the end of the calendar year is not a withdraw record)	de; se cal w y r la re o
Academic level UNDERGRADUATE STUDENTS For students in both undergraduate and graduate categories, classify as a graduate student	Number	Number	Number	Ni
	O	0	O	O
Academic level GRADUATE STUDENTS For students in both undergraduate and graduate categories, classify as a graduate student	Number	Number	Number	Ni
	O	O	O	O
Pell grant status (undergraduates only) PELL GRANT RECIPIENTS Designate the student as a Pell grant recipient if the student was a Pell grant recipient at any time within the applicable reporting period	Number	Number	Number	Ni
	O	O	O	O
Pell grant status (undergraduates only) NON-PELL GRANT RECIPIENTS Designate the student as a Pell grant recipient if the student was a Pell grant recipient at any time within the applicable reporting period	Number	Number	Number	Ni
	O	O	O	O

Enrollment intensity PART-TIME For students who had multiple enrollment intensities, classify as full-time	Number	Number	Number	Ni
	O	O	O	O
Enrollment intensity FULL-TIME For students who had multiple enrollment intensities, classify as full-time	Number	Number	Number	Ni
	O	O	O	O

Enrollment - Race

10) Provide the unduplicated count of students who were enrolled at least once as a degree/certificate seeking student within the reporting period and their enrollment status at the end reporting period. The three statuses (completed, withdrawn, and still enrolled) need to add up to the total number of students enrolled.

Calendar year 2021: Enrollment status for all degree/certificate seeking students

a) Complete the following table for the applicable reporting period

			Number of	deg
			degree/certificate	see
			seeking students	,
		Number of	who did not	С
		degree/certificate	complete during	W
		seeking students	the reporting	yo
	Number of	who completed a	period but were	
	degree/certificate	program at your	still enrolled at	
	seeking students	institution during	your institution	rec
		the reporting	(i.e., last	rep
		period	enrollment	į į
		politica.	record at the end	
			of the reporting	rec
			period is not a	of
			withdraw record)	
				wit
Pace/othnicity/IDEDS				
Race/ethnicity (IPEDS categories)				
Categories)				

AMERICAN INDIAN OR ALASKA NATIVE	Number O	Number O	Number O	
Race/ethnicity (IPEDS categories) ASIAN	Number 1	Number 1	Number O	
Race/ethnicity (IPEDS categories) BLACK OR AFRICAN AMERICAN	Number O	Number O	Number O	
Race/ethnicity (IPEDS categories) HISPANIC/LATINO	Number 3,344	Number 406	Number 2,235	
Race/ethnicity (IPEDS categories) NATIVE HAWAIIAN OR OTHER PACIFIC ISLANDER	Number O	Number O	Number O	
Race/ethnicity (IPEDS categories) WHITE	Number O	Number O	Number O	
Race/ethnicity (IPEDS categories) TWO OR MORE RACES	Number O	Number O	Number O	
Race/ethnicity (IPEDS categories) RACE/ETHNICITY UNKNOWN	Number 1,123	Number 294	Number 571	
Race/ethnicity (IPEDS categories) NONRESIDENT ALIEN	Number O	Number O	Number O	

b) Complete the following table

This table provides a historical comparison point for the current reporting period and since it is historical information it does not have to be updated on an annual basis. Institutions should submit responses in the early 2022 data collection process. However, if institutions need more time, they can submit responses in the early 2023 data collection process

	Number of degree/certificate seeking students enrolled during the calendar year	Number of degree/certificate seeking students who completed a program at your institution during the calendar year	Number of degree/certificate seeking students who did not complete calendar year but were still enrolled at your institution (i.e., last enrollment record at the end of the calendar year is not a withdraw record)	deg see calc w yo re la: rec of
Race/ethnicity (IPEDS categories) AMERICAN INDIAN OR ALASKA NATIVE	Number O	Number O	Number O	
Race/ethnicity (IPEDS categories) ASIAN	Number O	Number O	Number O	
Race/ethnicity (IPEDS categories) BLACK OR AFRICAN AMERICAN	Number O	Number O	Number O	
Race/ethnicity (IPEDS categories) HISPANIC/LATINO	Number O	Number O	Number O	
Race/ethnicity (IPEDS categories) NATIVE HAWAIIAN OR OTHER PACIFIC ISLANDER	Number O	Number O	Number O	

Race/ethnicity (IPEDS categories) WHITE	Number	Number	Number
	O	O	O
Race/ethnicity (IPEDS categories) TWO OR MORE RACES	Number	Number	Number
	O	O	O
Race/ethnicity (IPEDS categories) RACE/ETHNICITY UNKNOWN	Number	Number	Number
	O	O	O
Race/ethnicity (IPEDS categories) NONRESIDENT ALIEN	Number	Number	Number
	O	O	O

Calendar year 2019: Enrollment status for all degree/certificate seeking students

c) Complete the following table

This table provides a historical comparison point for the current reporting period and since it is historical information it does not have to be updated on an annual basis. Institutions should submit responses in the early 2022 data collection process. However, if institutions need more time, they can submit responses in the early 2023 data collection process

	Number of degree/certificate seeking students enrolled during the calendar year	Number of degree/certificate seeking students who completed a program at your institution during the calendar year	Number of degree/certificate seeking students who did not complete calendar year but were still enrolled at your institution (i.e., last enrollment record at the end of the calendar year is not a withdraw record)	deg see cale w yo re latrec of
Race/ethnicity (IPEDS categories) AMERICAN	Number O	Number O	Number O	

INDIAN OR ALASKA NATIVE			
Race/ethnicity (IPEDS categories) ASIAN	Number	Number	Number
	O	O	O
Race/ethnicity (IPEDS categories) BLACK OR AFRICAN AMERICAN	Number	Number	Number
	O	O	O
Race/ethnicity (IPEDS categories) HISPANIC/LATINO	Number	Number	Number
	O	O	O
Race/ethnicity (IPEDS categories) NATIVE HAWAIIAN OR OTHER PACIFIC ISLANDER	Number	Number	Number
	O	O	O
Race/ethnicity (IPEDS categories) WHITE	Number	Number	Number
	O	O	O
Race/ethnicity (IPEDS categories) TWO OR MORE RACES	Number	Number	Number
	O	O	O
Race/ethnicity (IPEDS categories) RACE/ETHNICITY UNKNOWN	Number	Number	Number
	O	O	O
Race/ethnicity (IPEDS categories) NONRESIDENT ALIEN	Number	Number	Number
	O	O	O

10) Provide the unduplicated count of students who were enrolled at least once as a degree/certificate seeking student within the reporting period and their enrollment status at the end reporting period. The three statuses (completed, withdrawn, and still enrolled) need to add up to the total number of students enrolled.

Calendar year 2021: Enrollment status for all degree/certificate seeking students

a) Complete the following table for the applicable reporting period

	Number of degree/certificate seeking students	Number of degree/certificate seeking students who completed a program at your institution during the reporting period	Number of degree/certificate seeking students who did not complete during the reporting period but were still enrolled at your institution (i.e., last enrollment record at the end of the reporting period is not a withdraw record)	degr seel v cc with you c recc rep a e recc of t
Gender (IPEDS categories) WOMEN	Number	Number	Number	Nun
	2,575	440	1,622	51;
Gender (IPEDS categories) MEN	Number	Number	Number	Nun
	1,893	261	1,184	44{
Age (IPEDS categories) AGES 25 AND OLDER	Number	Number	Number	Nun
	1,165	232	605	328
Age (IPEDS categories) AGES 24 AND YOUNGER	Number	Number	Number	Nun
	3,303	469	2,201	63:
Age (IPEDS categories) AGE NOT AVAILABLE IN ADMINISTRATIVE RECORDS (E.G.,	Number	Number	Number	Nun
	O	O	O	O

IPEDS,	FAFSA,
ETC.)	

Calendar year 2020: Enrollment status for all degree/certificate seeking students

b) Complete the following table

This table provides a historical comparison point for the current reporting period and since it is historical information it does not have to be updated on an annual basis. Institutions should submit responses in the early 2022 data collection process. However, if institutions need more time, they can submit responses in the early 2023 data collection process

	Number of degree/certificate seeking students enrolled during the calendar year	Number of degree/certificate seeking students who completed a program at your institution during the calendar year	Number of degree/certificate seeking students who did not complete calendar year but were still enrolled at your institution (i.e., last enrollment record at the end of the calendar year is not a withdraw record)	cale with you cale las reco
Gender (IPEDS categories) WOMEN	Number	Number	Number	Nun
	O	O	O	O
Gender (IPEDS categories) MEN	Number	Number	Number	Nun
	O	O	O	O
Age (IPEDS categories) AGES 25 AND OLDER	Number	Number	Number	Nun
	O	O	O	O
Age (IPEDS categories) AGES 24 AND YOUNGER	Number	Number	Number	Nun
	O	O	O	O
Age (IPEDS categories) AGE NOT AVAILABLE IN	Number	Number	Number	Nun
	O	O	O	O

ADMINISTRATIVE
RECORDS (E.G.,
IPEDS, FAFSA,
ETC.)

Calendar year 2019: Enrollment status for all degree/certificate seeking students

^

c) Complete the following table

This table provides a historical comparison point for the current reporting period and since it is historical information it does not have to be updated on an annual basis. Institutions should submit responses in the early 2022 data collection process. However, if institutions need more time, they can submit responses in the early 2023 data collection process

	Number of degree/certificate seeking students enrolled during the calendar year	Number of degree/certificate seeking students who completed a program at your institution during the calendar year	Number of degree/certificate seeking students who did not complete calendar year but were still enrolled at your institution (i.e., last enrollment record at the end of the calendar year is not a withdraw record)	cale with you cale with you cale with you cale with you with
Gender (IPEDS categories) WOMEN	Number	Number	Number	Nun
	O	O	O	O
Gender (IPEDS categories) MEN	Number	Number	Number	Nun
	0	0	0	O
Age (IPEDS categories) AGES 25 AND OLDER	Number	Number	Number	Nun
	O	0	O	O
Age (IPEDS categories) AGES 24 AND YOUNGER	Number	Number	Number	Nun
	O	O	0	O

Age (IPEDS categories) AGE NOT AVAILABLE IN ADMINISTRATIVE RECORDS (E.G., IPEDS, FAFSA, ETC.)	Number	Number	Number	Nun
	O	O	O	O

FTE Positions

11) Provide the number of full-time equivalent (FTE) positions as of the listed reporting dates by IPEDS categories. (The number of FTE positions includes all staff regardless of whether the position is funded by Federal, State, local, or other funds—including instructional and non-instructional staff and contractors—and equals the sum of the number of full-time positions plus the full-time equivalent of the number of part-time positions).

Instructional Staff

An occupational category that is comprised of staff who are either: 1) Primarily Instruction or 2) Instruction combined with research and/or public service. The intent of the Instructional Staff category is to include all individuals whose primary occupation includes instruction at the institution.

- a) Full-time equivalent (FTE) positions as of November 1,2018
 - 170

- b) Full-time equivalent (FTE) positions as of November 1,2019
 - 170

- c) Full-time equivalent (FTE) positions as of November 1,2020
 - 141

- d) Full-time equivalent (FTE) positions as of November 1,2021
 - 130

Non-Instructional Staff

a) Full-time equivalent (FTE) positions as of November 1, 2018

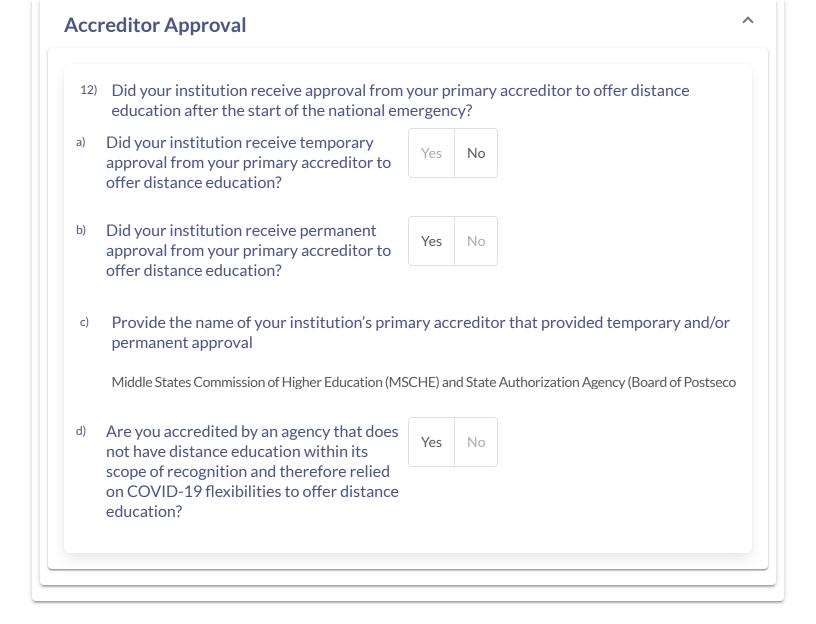
230

- b) Full-time equivalent (FTE) positions as of November 1.2019

228

- c) Full-time equivalent (FTE) positions as of November 1, 2020
 - 223

- d) Full-time equivalent (FTE) positions as of November 1.2021
 - 209



Website Policies | API Documentation | Glossary | About the Data | Grantee Help | Data Download

ED.gov